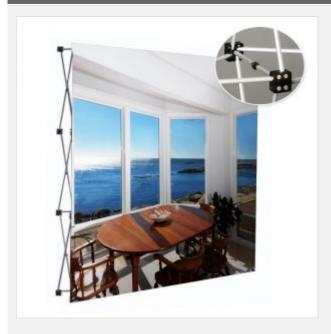


# 7.5ft Straight Pop Up Display(Graphic included)-Magnetic Connections

Item Code: SIC-PUD-MS-332



FOB Price: \$440/set

Mini Order: 1 set

Average Rating: 133.1lb (60.48kg)

**Inquire Now** 

## **Overview**

#### Feature:

. 7.5ft straight pop up display with magnetic connections. Graphic is on magnetic panels to combine a whole unity. Magnetic connections can be more convenient.

#### Includes:


- . Custom printed graphics on PVC boards (Not include end caps)
- . Straight aluminum frame with magnetic connections
- . 18 magnet bars
- . Hard plastic case

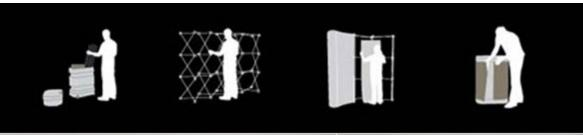
#### **Description:**

This trade show display is the attractive mural backdrop for exhibit booths. The 7.5ft wide area is perfect for expansive images and messages. This pop up display is easy to assemble. Users expand the truss simply by pulling it open. The display frame then latch in place after you connected the magnetic blocks. Metal posts attach magnetically with backgrounds that clip into place. Printed on knitted polyester with a 720dpi resolution, your custom graphic is sure to draw attention to your booth. This pop up exhibit includes a molded hard plastic case. This trade show display case features built in wheels for easy transport of booth materials. The carrying case makes this unit perfect for those users on the go.

#### Application:

This pop up display is siutable for various kinds of exibition? convention?trade fairs and promotion activities.









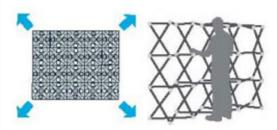
### POP UP SYSTEM - SET UP INSTRUCTIONS



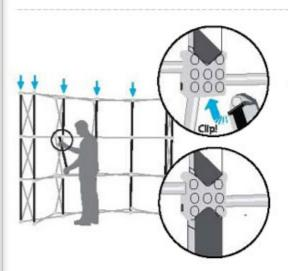
 You will find all the needed components in the carrying case



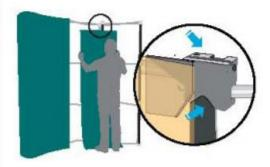
2. Remove frame, magnetic bars and the graphic panels from the carrying case



 Place the frame on the floor with hubs with graphic hangers facing up and towards you.
Grasp frame scissors and lift to expand frame



4. Apply the bars to all vertical quadrants on front side of the frame and to each end on back side of the frame. For a double sided frame, apply the bars also on the back side of the frame.



 Hang the graphic panels on the top hub-hangers letting panels attach to bars. Do the same on both end-caps of the frame.



Class the turnsment once mut the black table ton

# **Details**

Material	Aluminum
Frame size	85.7" W x 87.5" H(217.5cm W x 222cm H)
Graphic size	85.7" W x 87.5" H(217.5cm W x 222cm H)
Visible graphic size	85.7" W x 87.5" H(217.5cm W x 222cm H)
Package size/ctn	28"x17"x39"(72x42x100cm)
G.W./ctn	80.1lb(36.4kg)
Shape	Straight
Frame size	7.5ft
Graphic	With





















Copyright © 1999-2012 by Beijing ChinaSigns Information Company Limited All Rights Reserved.

Email:info@sign-in-china.com Tel:+86 132 6410 3286 www.sign-in-china.com