


7.5ft Straight Pop Up Display(Frame only)-Selflocking Connections

Item Code: SIC-DH-RPU-3*3L



FOB Price: \$380/set

Mini Order: 1 set

Average Rating: 133.1lb (60.48kg)

Inquire Now

Overview

Feature:

. 7.5ft straight pop up display with selflocking connections. Magnetic panels to combine a whole unity.

Includes:


- . Straight aluminum frame with selflocking connections
- . 6 magnet bars
- . 10 plastic strips
- . 23.7m magnet tape
- . 5 PVC panels
- . Hard plastic case

Description:

Place this Pop Up Displays in your booth and instantly you've defined your space and created a warm environment for doing business. The 7.5ft wide area is perfect for expansive images and messages. This trade show booths set up and break down in just minutes. Users expand the truss simply by pulling it open. The display frame then latch in place after you buckled the PC hooks. The graphic affix to brushed aluminum frames using a 3-piece magnetic bars and magnetic tape. Every set pop up display comes with a heavy duty travel case at no extra cost. The travel case includes roller wheels, dual handles, and lock-and-key security.

Application:

This pop up displays set up in minutes and is perfect for trade shows, conventions and exhibitions.



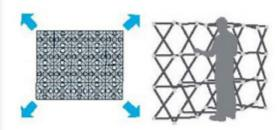
POP UP SYSTEM - SET UP INSTRUCTIONS



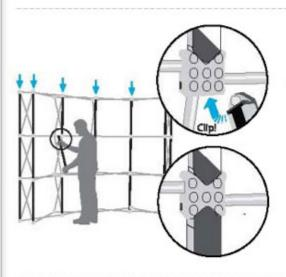
 You will find all the needed components in the carrying case



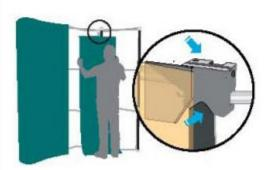
2. Remove frame, magnetic bars and the graphic panels from the carrying case



3, Place the frame on the floor with hubs with graphic hangers facing up and towards you. Grasp frame scissors and lift to expand frame



4. Apply the bars to all vertical quadrants on front side of the frame and to each end on back side of the frame. For a double sided frame, apply the bars also on the back side of the frame.



 Hang the graphic panels on the top hub-hangers letting panels attach to bars. Do the same on both end-caps of the frame.



Class the turnsport once mut the black table ton